

## **Power PCB Relay Card E**

- 1 pole 8A, 1 form C (CO) or 1 form A (NO) contact
- 4kV coil-contact
- Vertical and horizontal version
- Wash tight
- RoHS compliant (Directive 2011/65/EC)





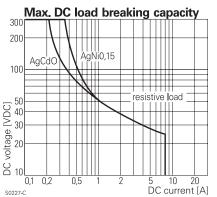
Typical applications I/O modules, heating control, timers

#### **Approvals**

VDE Cert. No. 5146, UL E214025 Technical data of approved types on request

8 <b>A</b>	5A	bifurcated	
1 form	C (CO) or 1 for	m A (NO)	
Rated voltage			
	400VAC		
8A	5A	5A	
15A	-	-	
2000VA	1250VA	1250VA	
AgCdO,	AgNi0.15	AgNi0.15	
AgNi20			
single	single	bifurcated	
contact	contact	contact	
t load	360/72000h-1		
	7/3ms		
	0.5/3ms		
	8A 15A 2000VA AgCdO, AgNi20 single	1 form C (CO) or 1 form   250VAC   400VAC   8A   5A   15A   2000VA   1250VAC   AgCdO,   AgNi20   single   single   contact   t load   360/72000h <sup>-1</sup> 7/3ms	

Туре	Contact	Load	Cycles
IEC61810			
AgCdO	C (CO)	8A, 250VAC, resistive, 70°C	20x10 <sup>3</sup>
AgNi20	C (CO)	8A, 250VAC, resistive 70°C	20x10 <sup>3</sup>
AgCdO	A (NO)	8A, 250VAC, resistive, 70°C	20x10 <sup>3</sup>
AgNi20	A (NO)	8A, 250VAC, resistive, 70°C	30x10 <sup>3</sup>
AgNi0.15	A (NO)	5A, 250VAC, resistive, 70°C	20x10 <sup>3</sup>



**Coil Data** 

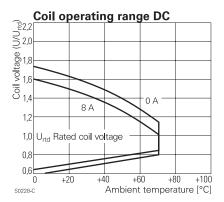
Coil voltage range 6 to 110VDC

### Coil versions, DC coil

Coil	Rated	Operate	Release	Coil	Rated coil
code	voltage	voltage	ge voltage resistance		power
	VDC	VDC	VDC	$\Omega \pm 15\%^{1)}$	mW
001	6	4.2	0.6	80 <sup>1)</sup>	450
002	12	8.3	1.2	330 <sup>1)</sup>	436
006	24	16.8	2.4	1200	480
013	48	33.6	4.8	4700	490
023	60	42.0	6.0	7200	500
028	110	77.0	11.0	23400	517

1) Coil resistance ±10%.

All figures are given for coil without pre-energization, at ambient temperature +23°C.



Other coil voltages on request.

### Insulation Data

Initial dielectric strength		
between open contacts	1000V <sub>rms</sub>	
between contact and coil	4000V <sub>rms</sub>	
Clearance/creepage		
between contact and coil	≥4/4mm	
Material group of insulation parts	Illa	
Tracking index of relay base	PTI225V	

01-2015, Rev. 0115 www.te.com © 2015 Tyco Electronics Corporation, a TE Connectivity Ltd. company

Datasheets and product specification according to IEC 61810-1 and to be used only together with the 'Definitions' section. Datasheets and product data is subject to the terms of the disclaimer and all chapters of the 'Definitions' section, available at http://relays.te.com/definitions

Datasheets, product data, 'Definitions' section, application notes and all specifications are subject to change.

1



# Power PCB Relay Card E (Continued)

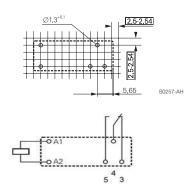
### **Other Data**

Material compliance: EU RoHS/ELV, China RoHS, REACH, Halogen com					
refer to the Product Compliance Support Cent					
www.te.com/customersupport/rohssupportc					
Ambient temperature	-40 to +70°C				
Category of environmental protection					
IEC 61810	RTIII - wash tight				
Terminal type	PCB-THT				
Mounting distance	5mm				
Weight	14g				
Resistance to soldering heat THT					
IEC 60068-2-20	260°C/5s				
Packaging/unit	tube/20 pcs., box/400 pcs.				

#### PCB layout / terminal assignment

Bottom view on solder pins

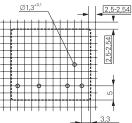




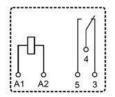
Horizontal version

10,8

3,5



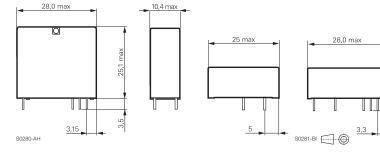
S0257-AI



#### Dimensions

Vertical version





2

Datasheets and product specification according to IEC 61810-1 and to be used only together with the 'Definitions' section.

Datasheets and product data is subject to the terms of the disclaimer and all chapters of the 'Definitions' section, available at <a href="http://relays.te.com/definitions">http://relays.te.com/definitions</a>

Datasheets, product data, 'Definitions' section, application notes and all specifications are subject to change.



# Power PCB Relay Card E (Continued)

Prod	uct code structure	Typical product code	V23057	- <b>A</b>	0	006	-A	1	01
Type	<b>3057</b> Power PCB Relay Card E								
Versio A B									
Versio 0	n Standard (nature white)				L				
Coil	Coil code: please refer to coil vers	ions table							
Conta A	<b>ct set</b> Single contact						,		
Conta 1 2 4	<b>ct material</b> AgNi 0.15 AgNi 20 AgCdO								
Conta 01 02	<b>ct configuration</b> 1 form C contact (1 CO) 1 form A contact (1 NO)								

Product code	Version	Contact arrrangement	Contact material	Coil	Part Number
V23057-A0002-A101	Horizontal	1 form C (CO) contact	AgNi 0.15	12VDC	1393215-4
V23057-A0002-A401			AgCdO		1393215-9
V23057-A0006-A101			AgNi 0.15	24VDC	2-1393215-1
V23057-A0006-A201			AgNi 20		2-1393215-3
V23057-A0006-A401			AgCdO		2-1393215-5
V23057-B0001-A101	Vertical		AgNi 0.15	6VDC	6-1393215-6
V23057-B0002-A101				12VDC	6-1393215-7
V23057-B0002-A201			AgNi 20		6-1393215-9
V23057-B0002-A401			AgCdO		7-1393215-1
V23057-B0006-A101			AgNi 0.15	24VDC	7-1393215-5
V23057-B0006-A102		1 form A (NO) contact			7-1393215-9
V23057-B0006-A201		1 form C (CO) contact	AgNi 20		8-1393215-1
V23057-B0006-A401			AgCdO		8-1393215-5
V23057-B0006-A402		1 form A (NO) contact			8-1393215-6
V23057-B0023-A201		1 form C (CO) contact	AgNi 20	60VDC	2-1415543-8

This list represents the most common types and does not show all variants covered by this data sheet. Other types on request

3