

F0150-B

Power PCB Relay RPII/2

2 pole 8 A, 2 form C (CO) or 2 form A (NO) contacts

- 4 kv/8 mm coil contact
- Twin contacts available



Applications Domestic appliances, UPS

Approvals

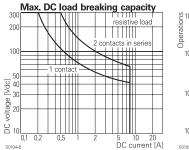
VDE Cert. No. 40025448, UL E214024 Technical data of approved types on request

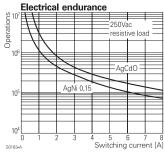
Contact Data

Contact configuration	2 form C (CO) or
	2 form A (NO)
Rated voltage / max.switching voltage AC	250 VAC
Max. switching voltage	400 VAC
Rated voltage	8 A (UL: 10A)
Limiting making capacity, max 4 s, duty factor 10%	14 A
Breaking capacity max.	2000 VA
Contact material	AgCdO,
	AgNi0.15 gold flashed
Frequency of operation with / without load	600 / 72000 h ⁻¹
Operate/release time typ.	9/3 ms
Bounce time typ., form A/form B	2/3 ms

Contact ratings

Туре	Contact	Load	Cycles
IEC61810			
RP420/421	A (NO)	8A, 250 VAC, resistive, 35°C	100x10 ³
RP420	A (NO)	5A, 250 VAC, resistive, 70°C	30x10 ³
UL508			
RP420	C (CO)	10A, 250 VAC, gen. purp, 70°C	6x10 ³





Coil DataCoil voltage range5 to 110VDCOperative range, IEC 618102

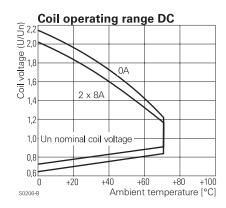
🖄 c 🎗 us

Coil versions, DC coil

Coil	Rated	Operate	Release	Coil	Rated coil
code	voltage	voltage	voltage	resistance	power
	VDC	VDC	VDC	$\Omega \pm 10\%^{1)}$	mW
005	5	3.5	0.5	54	500
006	6	4.2	0.6	68	500
012	12	8.4	1.2	270	500
024	24	16.8	2.4	1100 ¹⁾	500
048	48	33.6	4.8	4400 ¹⁾	500
060	60	42.0	6.0	6540 ¹⁾	500
110	110	77.0	11.0	23100 ¹⁾	500

1) Coil resistance ±15%.

All figures are given for coil without pre-energization, at ambient temperature +20°C. Other coil voltages on request.



Insulation Data

Insulation Data	
Initial dielectric strength	
coil-contact circuit	4000V _{ms}
open contact circuit	1000V _{ms}
adjacent contact circuits	2500V _{ms}
Clearance/creepage	
coil-contact circuit	≥8/8mm
Material group of insulation parts	Illa

Datasheets and product specification according to IEC 61810-1 and to be used only together with the 'Definitions' section. Datasheets and product data is subject to the terms of the disclaimer and all chapters of the 'Definitions' section, available at http://relays.te.com/definitions

Datasheets, product data, 'Definitions' section, application notes and all specifications are subject to change. 1



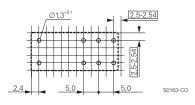
Power PCB Relay RPII/2 (Continued)

Other Data

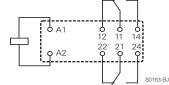
Material compliance: EU RoHS/ELV, China RoHS, REACH, Halogen conter					
refer to the Product Compliance Support Cente					
www.te.com/customersupport/rohssupportcer					
Ambient temperature	-40 to +70°C				
Category of environmental					
IEC 61810	RTII - flux proof, RTIII - wash tight				
Vibration resistance (functional),					
form A/form B, 30 to 150Hz	11/1.5g				
Shock resistance (destructive)	100g				
Terminal type	PCB-THT				
Resistance to soldering heat THT, IEC 60068-2-20					
flux-proof version	270°C / 10s				
wash-tight version	260°C / 5s				
Relay weight	18g				
Packaging unit	tube/20 pcs., box/500 pcs.				

PCB layout / terminal assignment

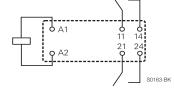
Bottom view on solder pins Dimensions in mm



2 form C (CO) contacts

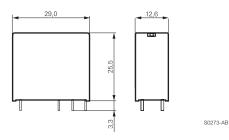


2 form A (NO) contacts



Dimensions

Dimensions in mm



Prod	uct code structure			Typical product code	RP	4	2	0	024
Type RP	Power PCB Relay RPII/2				J				
Versio 4	on 8A, flux proof	8	8A, wash tight]			
Conta 2	ct arrangement 2 form C (2 CO)	4	2 form A (2 NO)						
Conta 1	ct material AgNi0.15 gold flashed	0	AgCdO						
Coil	Coil code: please refer to coil version	ns tał	ble						,

Product code	Version	Contacts	Cont. material	Pinning	Part number
RP420006	Flux proof, 8A	2 form C (CO) contacts	AgCdO	6VDC	4-1393234-8
RP420012				12VDC	5-1393234-0
RP420024				24VDC	5-1393234-1
RP420048				48VDC	5-1393234-2
RP421012			AgNi0.15	12VDC	6-1393234-7
RP421024			_	24VDC	6-1393234-8
RP421110				110VDC	7-1393234-1
RP820012	Wash tight, 8A		AgCdO	12VDC	9-1393234-0
RP820024			_	24VDC	9-1393234-2
RP821012			AgNi0.15	12VDC	1393845-4
RP821024				24VDC	1393845-5

This list represents the most common types and does not show all variants covered by this datasheet. Other types on request.

2

Datasheets and product specification according to IEC 61810-1 and to be used only together with the 'Definitions' section.

Datasheets and product data is subject to the terms of the disclaimer and all chapters of the 'Definitions' section, available at http://relays.te.com/definitions

Datasheets, product data, 'Definitions' section, application notes and all specifications are subject to change.