

# LOW INPUT OFFSET VOLTAGE C-MOS OPERATIONAL AMPLIFIER

#### **■ GENERAL DESCRIPTION**

The NJU7051/52 are single and dual C-MOS Operational Amplifiers operated on a single-power-supply, low voltage and low operating current.

The input offset voltage is lower than 2mV, and the input bias current is as low as less than 1pA, consequently the very small signal around the ground level can be amplified.

The minimum operating voltage is 1V and the output stage permits output signal to swing between both of the supply rails.

Furthermore, the operating current is also as low as 15µA (typ) per circuit, therefore it can be applied especially to battery operated items.

#### **■PACKAGE OUTLINE**







# **■ FEATURES**

- Single-Power-Supply
- Low Input Offset Voltage
- Wide Operating Voltage
- Wide Output Swing Range
- Low Operating Current
- Low Bias Current
- Internal Compensation Capacitor
- External Offset Null Adjustment (Only NJU7051)
- Package Outline

DMP/SSOP8 (NJU7051) DMP8 (NJU7052)

 $(V_{IO}=2mV max)$ 

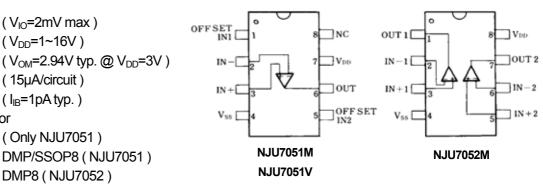
 $(V_{DD}=1\sim16V)$ 

(15µA/circuit)

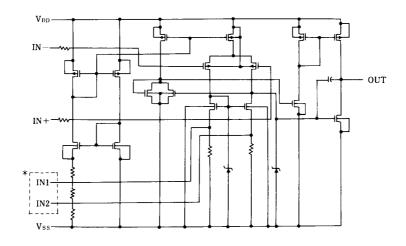
 $(I_{IB}=1pA typ.)$ 

C-MOS Technology

# **■ PIN CONFIGURATION**



# **■ EQUIVALENT CIRCUIT**



<sup>\*</sup> IN1,IN2 are only for NJU7051 (NJU7052 don't have these terminals).

#### ■ ABSOLUTE MAXIMUM RATINGS

(Ta=25°C)

PARAMETER	SYMBOL	RATINGS	UNIT
Supply Voltage	$V_{DD}$	18	V
Differential Input Voltage	V <sub>ID</sub>	± 18 (note1)	V
Common Mode Input Voltage	V <sub>IC</sub>	-0.3~18	V
Power Dissipation	P <sub>D</sub>	( SSOP8 ) 250 ( DMP8 ) 300	mW
Operating Temperature Range	T <sub>opr</sub>	-40~+85	°C
Storage Temperature Range	T <sub>stg</sub>	-40~+125	°C

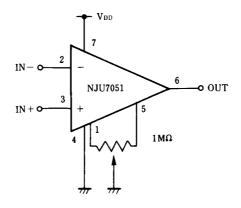
(note1) If the supply voltage ( $V_{DD}$ ) is less than 18V, the input voltage must not over the  $V_{DD}$  level though 18V is limit specified.

#### **■ ELECTRICAL CHARACTERISTICS**

 $(Ta=25^{\circ}C,V_{DD}=3V,R_{L}=\infty)$ 

PARAMETER	SYMBOL	TEST CONDITION	MIN.	TYP.	MAX.	UNIT
Input Offset Voltage	V <sub>IO</sub>	R <sub>S</sub> =50Ω	-	-	2	mV
Input Offset Current	I <sub>IO</sub>		-	1	-	pА
Input Bias Current	$I_{IB}$		-	1	-	pА
Input Impedance	R <sub>IN</sub>		-	1	-	ΤΩ
Large Signal Voltage Gain	$A_{V}$		80	90	-	dB
Input Common Mode Voltage Range	$V_{ICM}$		0~2	-	-	V
Maximum Output Swing Voltage	$V_{OM}$	R <sub>L</sub> =1MΩ	2.90	2.94	-	V
Common Mode Rejection Ratio	CMR		60	70	-	dB
Supply Voltage Rejection Ratio	SVR		60	70	-	dB
Operating Current/Circuit	$I_{DD}$		-	15	25	μA
Slew Rate	SR		-	0.05	-	V/µs
Unity Gain Bandwidth	Ft	A <sub>√</sub> =40dB,C <sub>L</sub> =10pF	-	0.1	-	MHz

# ■ OFFSET ADJUSTMENT CIRCUIT (Only For NJU7051)



# [CAUTION]

The specifications on this databook are only given for information, without any guarantee as regards either mistakes or omissions. The application circuits in this databook are described only to show representative usages of the product and not intended for the guarantee or permission of any right including the industrial rights.