## Magnetics

# Surface Mount Common Mode Chokes

#### MODEL HM85

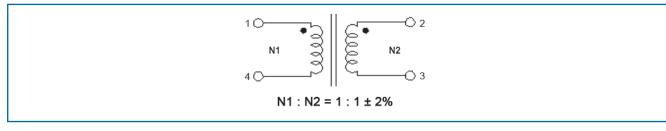
#### Features

- Operating Temperature Range -40°C to +125°C
- Ambient Temperature, Maximum +80°C
- Temperature Rise, Maximum 45°C
- RoHS Compliant





### **Schematics**



### Specifications @ 25°C

Part Number	Inductance (1-4 or 2-3) mH ±30%	Rated Current Amps	DC Resistance mΩ Max.	Case Size	Height mm Max.
HM85-32261LF	0.26	3.0	15.5	STM32	5.6
HM85-37501LF	0.50	2.2	50.0	STM37	8.3
HM85-37102LF	1.00	1.8	70.0	STM37	8.3
HM85-37152LF	1.50	1.5	100.0	STM37	8.3
HM85-37103LF	10.0	1.0	450	STM37	8.3
HM85-37223LF	22.0	0.5	850	STM37	8.3
HM85-44151LF	0.15	5.6	10.0	STM44	9.3
HM85-50221LF	0.22	3.7	30.0	STM50	10.0
HM85-50591LF	0.59	5.6	18.5	STM50	10.0
HM85-50771LF	0.77	4.7	40.0	STM50	10.0
HM85-50102LF	1.00	3.2	55.0	STM50	10.0
HM85-50132LF	1.30	3.0	60.0	STM50	10.0
HM85-50152LF	1.50	2.4	90.0	STM50	10.0
HM85-50302LF	3.00	2.0	120.0	STM50	10.0

Notes: (1) Inductance is measured at 100kHz, 0.1Vrms.

(2) It is recommended that the temperature of the component (ambient plus temperature rise) does not exceed 125°C under worst case operating conditions.

### Packaging

Standard:	Embossed Tape and Reel					
	Reel:	Diameter:		=	13" (330.2mm)	
		Capacity:	Case size STM32	=	500 Units	
			Case size STM37	=	200 Units	
			Case size STM44	=	200 Units	
			Case size STM50	=	150 Units	

#### General Note

TT Electronics reserves the right to make changes in product specification without notice or liability.

All information is subject to TT Electronics' own data and is considered accurate at time of going to print.

**Bi** technologies

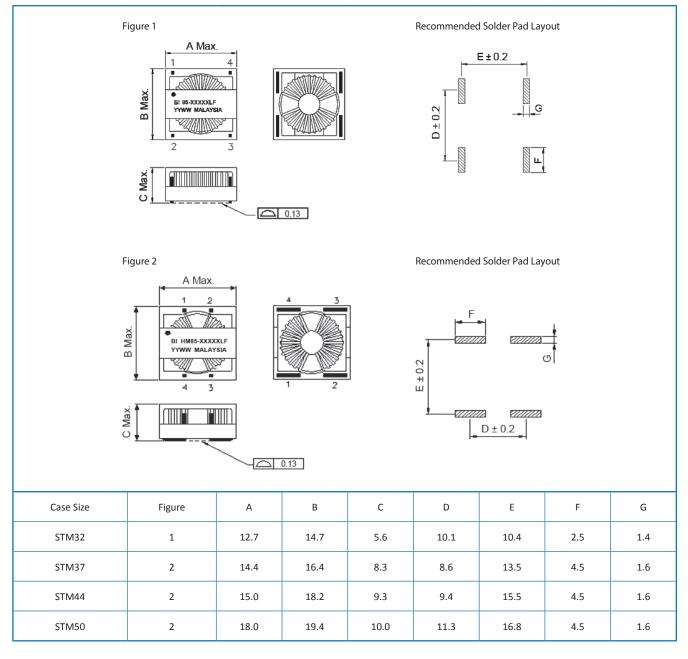
www.ttelectronicsmagnetics.com

© TT Electronics plc

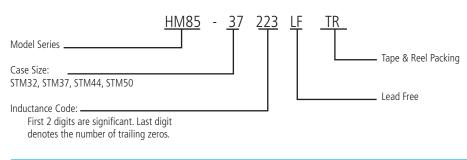
#### MODEL HM85



### **Outline Dimensions (mm)**



### **Ordering Information**



#### General Note

TT Electronics reserves the right to make changes in product specification without notice or liability.

All information is subject to TT Electronics' own data and is considered accurate at time of going to print.

**Bi** technologies

www.ttelectronicsmagnetics.com