

Cree® PLCC2 1 in 1 SMD LED CLM1T-RKW



PRODUCT DESCRIPTION

SMD LEDs is packaged in the industry standard package. These LEDs have high reliability performance and are designed to work under a wide range of environmental conditions.

This high reliability feature makes them ideally suited to be used under illumination application conditions.

Its wide viewing angle makes these LEDs ideally suited for channel letter, or general backlighting and illumination applications. The flat top emitting surface makes it easy for these LEDs to mate with light pipes.

FEATURES

- Size (mm):3.2 x 2.7
- Color and Typical Dominant Wavelength: Red (628nm)
- Luminous Intensity (mcd) CLM1T-RKW: (280 - 560)
- Viewing angle: 120 degree
- Lead-Free
- RoHS Compliant

APPLICATIONS

- Light Strip
- Channel Letter
- Architectural Lighting



ABSOLUTE MAXIMUM RATINGS $(T_A = 25^{\circ}C)$

Thomas	Cumbal	Absolute Mayimum Dating	Unit
Items	Symbol	Absolute Maximum Rating	Unit
Forward Current	$\mathbf{I}_{_{F}}$	50	mA
Peak Forward Current Note	I_{FP}	200	mA
Reverse Voltage	$V_{_{\rm R}}$	5	V
Power Dissipation	$P_{_{D}}$	130	mW
Operation Temperature	T _{opr}	-40 ~ +100	°C
Storage Temperature	T_{stg}	-40 ~ +100	°C
Junction Temperature	T ₁	110	°C
Junction/Ambient	R _{THJA}	450	°C/W
Junction/Solder Point	R _{THJS}	300	°C/W

Note: Pulse width ≤ 0.1 msec, duty $\leq 1/10$.

TYPICAL ELECTRICAL & OPTICAL CHARACTERISTICS $(T_A = 25^{\circ}C)$

Characteristics	Symbol	Condition	Unit	Minimum	Typical	Maximum	
Forward Voltage	V_{F}	$I_F = 20 \text{ mA}$	V		2.3	2.6	
Reverse Current	I_R	$V_R = 5 V$	μΑ			10	
Dominant Wavelength	$\lambda_{_{ m D}}$	$I_F = 20 \text{ mA}$	nm	620	628	635	
Luminous Intensity	I_{v}	$I_F = 20 \text{ mA}$	mcd	280	400		
50% Power Angle	201/2	$I_F = 20 \text{ mA}$	deg		120		



INTENSITY BIN LIMIT ($I_F = 20 \text{ mA}$)

Red(CLM1T-RKW)

Bin Code	Min. (mcd)	Max. (mcd)
Та	280	355
Tb	355	450
Ua	450	560

Tolerance of measurement of luminous intensity is $\pm 10\%$.

COLOR BIN LIMIT ($I_F = 20 \text{ mA}$)

Red (CLM1T-RKW)

Bin Code	Min. (nm)	Max. (nm)
RC	620	635

Tolerance of measurement of dominant wavelength is ± 1 nm.



ORDER CODE TABLE*

Color Kit Number			Luminous Int	Dominant Wavelength				
	Kit Number	Viewing Angle	Min.	Max.	Color Bin	Min. (nm)	Color Bin	Max. (nm)
Red	CLM1T-RKW-CTaUaCC3	120	280	560	RC	620	RC	635

Notes:

- 1. The above kit numbers represent order codes that include multiple intensity-bin and color-bin codes. Only one intensity-bin code and one color-bin code will be shipped on each bulk. Single intensity-bin code and single color-bin codes will not be orderable.
- 2. Please refer to the "Cree LED Lamp Reliability Test Standards" document for reliability test conditions.
- 3. Please refer to the "Cree LED Lamp Soldering & Handling" document for information about how to use this LED product safely.



GRAPHS

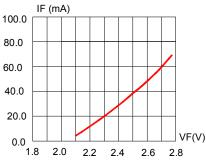


FIG.1 FORWARD CURRENT VS.

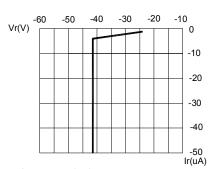


FIG.3 REVERSE CURRENT VS. REVERSE VOLTAGE.

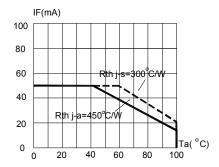
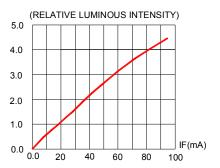


FIG.5 MAXIMUM FORWARD DCCURRENT VS AMBIENT TEMPERATURE (Tjmax=110 $^{\circ}$ C)



 $\begin{aligned} & \textbf{FIG.2 RELATIVE LUMINOUS INTENSITY VS.} \\ & & \textbf{FORWARD CURRENT} \end{aligned}$

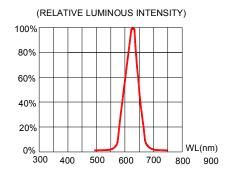


FIG.4 RELATIVE LUMINOUS INTENSITY VS.



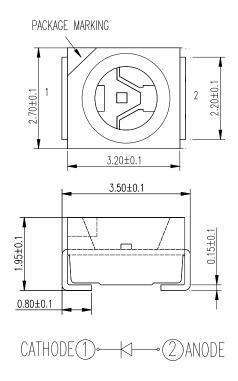
FIG.6 FAR FIELD PATTERN

The above data are collected from statistical figures that do not necessarily correspond to the actual parameters of each single LED. Hence, these data will be changed without further notice.



MECHANICAL DIMENSIONS

All dimensions are in mm.



NOTES

RoHS Compliance

The levels of environmentally sensitive, persistent biologically toxic (PBT), persistent organic pollutants (POP), or otherwise restricted materials in this product are below the maximum concentration values (also referred to as the threshold limits) permitted for such substances, or are used in an exempted application, in accordance with EU Directive 2002/95/EC on the restriction of the use of certain hazardous substances in electrical and electronic equipment (RoHS), as amended through April 21, 2006.

Vision Advisory Claim

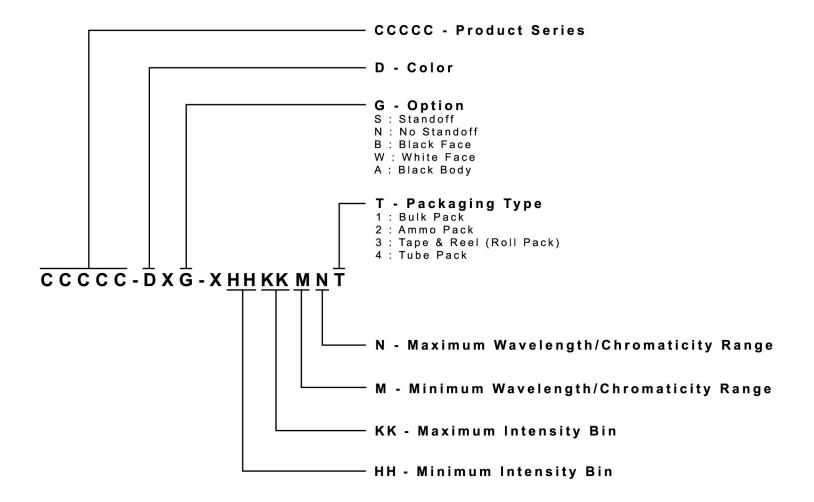
Users should be cautioned not to stare at the light of this LED product. The bright light can damage the eye.



KIT NUMBER SYSTEM

Cree LED lamps are tested and sorted into performance bins. A bin is specified by ranges of color, forward voltage, and brightness. Sorted LEDs are packaged for shipping in various convenient options. Please refer to the "Cree LED Lamp Packaging Standard" document for more information about shipping and packaging options.

Cree LEDs are sold by order codes in combinations of bins called kits. Order codes are configured in the following manner:





PACKAGING

- The boxes are not water resistant and they must be kept away from water and moisture.
- The LEDs are packed in cardboard boxes after packaging in normal or anti-electrostatic bags.
- Cardboard boxes will be used to protect the LEDs from mechanical shocks during transportation.
- The reel pack is applied in SMD LED.
- Max 2000 pcs per reel.

