

Features

- RoHS compliant (VE versions)
- Up to 50 Watts per cubic inch
- cULus, cTÜVus
- CE Marked
- Up to 90% efficiency
- Size: 2.28" x 2.4" x 0.5" (57,9 x 61,0 x 12,7)
- · Remote sense and current limit
- Logic disable
- Wide range output adjust
- ZCS power architecture
- Low noise FM control
- · Isolated output

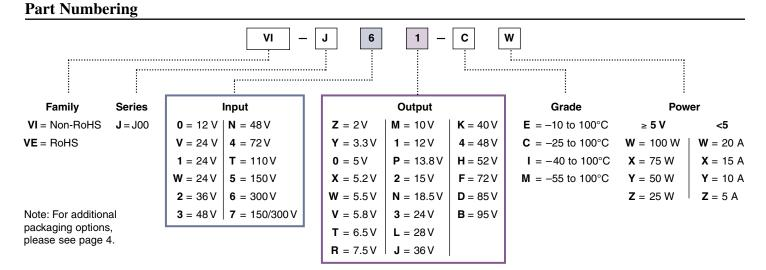
Data Sheet VI-J00, VE-J00 Half Brick DC-DC Converters 25 to 100 Watts



Product Highlights

The VI-J00 MiniMod family established a new standard in component-level DC-DC converters. This "junior" size complement to the higher power VI-200 family offers up to 100 W of isolated and regulated power in a board mounted package. With thousands of input/output/power combinations, and with a maximum operating temperature rating of 100°C, the MiniMod provides nearly unlimited flexibility for power system designers to meet demanding time to market requirements.

Utilizing Vicor's "zero-current-switching" forward converter technology, proven by an installed base of over 8 million units, the MiniMod family combines state of the art power density with the efficiency, low noise and reliability required by next generation power systems.



Maximum Power Available for VI-Jxx-xx

	Inpu	ıt												Out	put										
Nom (Bange) 75%		Transient ^[a]	Vin Designators	2	3.3	5	5.2		5.8	6.5	7.5	10	Vou 12	t Des 13.8	-	18.5		28	36	40	48	52	72	85	95
	Max Power		-	Z	Y	0	X	W	V	Т	R	М	1	Р	2	Ν	3	L	J	ĸ	4	Н	F	D	В
12 (10-20)	n/a	22	0	Х	Х	Y	Y	Y	Y	Y	Y	Х	Х	Х	Х	Х	Х	Х	Х	Х	Х	Х	Х	Х	Х
24 (10-36)	n/a	n/a	v		Y	Υ	Y	Y	Y	Y	Y	Υ	Y	Υ	Υ	Υ	Υ	Y	Y	Y	Υ				
24 (21-32)	18	36	1	w	W	W	W	W	W	Х	Х	W	W	W	W	W	W	W	W	W	W	W	W	W	W
24 (18-36)	n/a	n/a	w	W	W	W	W	W	W	Х	Х	W	W	W	W	W	W	W	W	W	W	W	W	W	W
36 (21-56)	18	60	2	Y	Y	Y	Y	Y	Y	Y	Y	Х	Х	Х	Х	Х	Х	Х	Х	Х	Х	Х			
48 (42-60)	36	72	3	W	W	W	W	W	W	Х	Х	W	W	W	W	W	W	W	W	W	W	W	W	W	W
48 (36-76)	n/a	n/a	N	W	W	Х	Х	Х	Х	Х	Х	W	W	W	W	W	W	W	W	W	W	W	W	W	W
72 (55-100)	45	110	4	W	W	W	W	W	W	Х	Х	W	W	W	W	W	W	W	W	W	W	W	W	W	W
110 (66-160)	n/a	n/a	т	W	W	Х	Х	Х	Х	Х	Х	W	W	W	W	W	W	W	W	W	W	W	W		
150 (100-200)	85	215	5	W	W	W	W	W	W	Х	Х	W	W	W	W	W	W	W	W	W	W	W	W	W	W
150 (100-375)	n/a	n/a	7	Y	Y	Y	Y	Y	Y	Y	Y	Х	Х	Х	Х	Х	Х	Х	Х	Х	Х	Х			
300 (200-400)	170	425	6	W	W	W	W	W	W	Х	Х	W	W	W	W	W	W	W	W	W	W	W	W	W	W

^[a] Transient voltage for 1 second.

Vicor Corp. Tel: 800-735-6200, 978-470-2900 Fax: 978-475-6715 VI-J00 MiniMod DC-DC Converters 25 to 100 Watts Rev. 2.7 Page 1 of 5

CONVERTER SPECIFICATIONS

(typical at $T_{BP} = 25^{\circ}$ C, nominal line and 75% load, unless otherwise specified)

■ INPUT SPECIFICATIONS

	VI-	J00 C-, I-, M-	Grad	e					
Parameter	Min	Тур	Max	Min	Тур		Max	Units	Test Conditions
Inrush charge		60 x 10 ⁻⁶			60 x 10 ⁻⁶	10	0 x 10 ⁻⁶	Coulombs	Nominal line
Input reflected ripple current – pp		10%			10%			l _{in}	Nominal line, full load
Input ripple rejection	2	$5+20 \operatorname{Log}\left(\frac{\operatorname{Vin}}{\operatorname{Vout}}\right)$)	3	$80+20 \text{ Log}\left(\frac{\text{Vir}}{\text{Vo}}\right)$	n ut)		dB	120 Hz, nominal line
				2	$20+20 \text{Log}\left(\frac{\text{Vir}}{\text{Vo}}\right)$	n ut)		dB	2400 Hz, nominal line
No load power dissipation		1.35	2		1.35		2	Watts	

OUTPUT CHARACTERISTICS

	VI	-J00 E-Grad	e	VI-	J00 C-, I-, M-(Grade		
Parameter	Min	Тур	Max	Min	Тур	Мах	Units	Test Conditions
Setpoint accuracy		1%	2%		0.5%	1%	VNOM	
Load/line regulation			0.5%		0.05%	0.2%	VNOM	LL to HL, 10% to Full Load
			1%		0.2%	0.5%	V _{NOM}	LL to HL, No Load to 10%
Output temperature drift		0.02			0.01	0.02	% / °C	Over rated temperature
Long term drift		0.02			0.02		%/1K hours	
Output ripple – pp: 2 V, 3.3 V			200		100	150	mV	20 MHz bandwidth
5 V			5%		2%	3%	VNOM	20 MHz bandwidth
10 – 95 V			3%		0.75%	1.5%	VNOM	20 MHz bandwidth
Trim range ^[a]	50%		110%	50%		110%	VNOM	
Total remote sense compensation	0.5			0.5			Volts	0.25 V max. neg. leg
Current limit	105%		135%	105%		125%	Ifull load	Automatic restart
Short circuit current	105%		140%	105%		130%	Ifull load	Automatic restart

[a] 10 V, 12 V, 13.8 V, 15 V outputs, or "V" input range have standard trim range ±10%. Consult factory for wider trim range. 95 V output -50 + 0% trim range.

■ CONTROL PIN SPECIFICATIONS

VI-J00 E-Grade					00 C-, I-, M-C	Grade		
Parameter	Min	Тур	Max	Min	Тур	Max	Units	Test Conditions
Gate out impedance		50			50		Ohms	
Gate in impedance		1000			1000		Ohms	
Gate in high threshold		6				6	Volts	Use open collector
Gate in low threshold	0.65			0.65			Volts	
Gate in low current			6			6	mA	

Vicor Corp. Tel: 800-735-6200, 978-470-2900 Fax: 978-475-6715 VI-J00 MiniMod DC-DC Converters 25 to 100 Watts Rev. 2.7 Page 2 of 5

CONVERTER SPECIFICATIONS

(typical at $T_{BP} = 25^{\circ}C$, nominal line and 75% load, unless otherwise specified)

■ DIELECTRIC WITHSTAND CHARACTERISTICS

	<u>VI-J</u>	00 C-, I-, M-(Grade					
Parameter	Min	Тур	Max	Min	Тур	Max	Units	Test Conditions
Input to output	3,000			3,000			VRMS	Baseplate earthed
Output to baseplate	500			500			VRMS	
Input to baseplate	1,500			1,500			VRMS	

■ THERMAL CHARACTERISTICS

	VI-J00 E-Grade				100 C-, I-, M-G	arade		
Parameter	Min	Тур	Max	Min	Тур	Max	Units	Test Conditions
Efficiency		78 – 88%			80 - 90%			
Baseplate to sink		0.14			0.14		°C/Watt	With Vicor P/N 20267

MECHANICAL SPECIFICATIONS

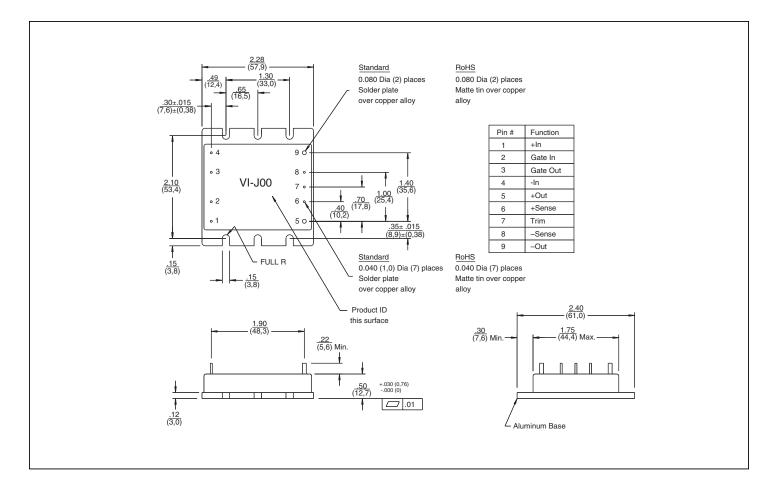
VI-J00 E-, C-Grade					-J00 I-, M-G	rade		
Parameter	Min	Тур	Max	Min	Тур	Max	Units	Test Conditions
Weight	2.9 82.8	3.2 92	3.6 101.2	3.4 96.3	3.8 107	4.1 117.7	Ounces Grams	

PRODUCT GRADE TEMPERATURES

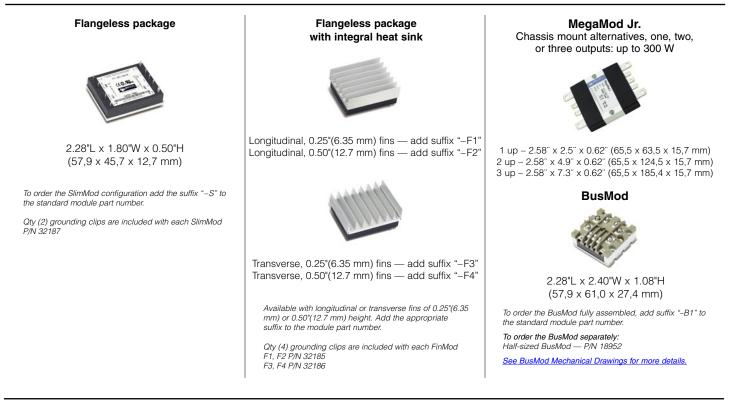
Parameter	Storage	Operating	Units	Notes
E	-20 to +105	-10 to + 100	°C	
С	-40 to +105	-25 to + 100	°C	
1	-55 to +105	-40 to + 100	°C	
М	-65 to +105	-55 to + 100	°C	

Vicor Corp. Tel: 800-735-6200, 978-470-2900 Fax: 978-475-6715 VI-J00 MiniMod DC-DC Converters 25 to 100 Watts Rev. 2.7 Page 3 of 5

MECHANICAL DRAWING



PACKAGING OPTIONS



Vicor Corp. Tel: 800-735-6200, 978-470-2900 Fax: 978-475-6715 VI-J00 MiniMod DC-DC Converters 25 to 100 Watts Rev. 2.7 Page

Vicor's comprehensive line of power solutions includes high density AC-DC and DC-DC modules and accessory components, fully configurable AC-DC and DC-DC power supplies, and complete custom power systems.

Information furnished by Vicor is believed to be accurate and reliable. However, no responsibility is assumed by Vicor for its use. Vicor makes no representations or warranties with respect to the accuracy or completeness of the contents of this publication. Vicor reserves the right to make changes to any products, specifications, and product descriptions at any time without notice. Information published by Vicor has been checked and is believed to be accurate at the time it was printed; however, Vicor assumes no responsibility for inaccuracies. Testing and other quality controls are used to the extent Vicor deems necessary to support Vicor's product warranty. Except where mandated by government requirements, testing of all parameters of each product is not necessarily performed.

Specifications are subject to change without notice.

Vicor's Standard Terms and Conditions

All sales are subject to Vicor's Standard Terms and Conditions of Sale, which are available on Vicor's webpage or upon request.

Product Warranty

In Vicor's standard terms and conditions of sale, Vicor warrants that its products are free from non-conformity to its Standard Specifications (the "Express Limited Warranty"). This warranty is extended only to the original Buyer for the period expiring two (2) years after the date of shipment and is not transferable.

UNLESS OTHERWISE EXPRESSLY STATED IN A WRITTEN SALES AGREEMENT SIGNED BY A DULY AUTHORIZED VICOR SIGNATORY, VICOR DIS-CLAIMS ALL REPRESENTATIONS, LIABILITIES, AND WARRANTIES OF ANY KIND (WHETHER ARISING BY IMPLICATION OR BY OPERATION OF LAW) WITH RESPECT TO THE PRODUCTS, INCLUDING, WITHOUT LIMITATION, ANY WARRANTIES OR REPRESENTATIONS AS TO MERCHANTABILITY, FIT-NESS FOR PARTICULAR PURPOSE, INFRINGEMENT OF ANY PATENT, COPYRIGHT, OR OTHER INTELLECTUAL PROPERTY RIGHT, OR ANY OTHER MAT-TER.

This warranty does not extend to products subjected to misuse, accident, or improper application, maintenance, or storage. Vicor shall not be liable for collateral or consequential damage. Vicor disclaims any and all liability arising out of the application or use of any product or circuit and assumes no liability for applications assistance or buyer product design. Buyers are responsible for their products and applications using Vicor products and components. Prior to using or distributing any products that include Vicor components, buyers should provide adequate design, testing and operating safeguards.

Vicor will repair or replace defective products in accordance with its own best judgment. For service under this warranty, the buyer must contact Vicor to obtain a Return Material Authorization (RMA) number and shipping instructions. Products returned without prior authorization will be returned to the buyer. The buyer will pay all charges incurred in returning the product to the factory. Vicor will pay all reshipment charges if the product was defective within the terms of this warranty.

Life Support Policy

VICOR'S PRODUCTS ARE NOT AUTHORIZED FOR USE AS CRITICAL COMPONENTS IN LIFE SUPPORT DEVICES OR SYSTEMS WITHOUT THE EXPRESS PRIOR WRITTEN APPROVAL OF THE CHIEF EXECUTIVE OFFICER AND GENERAL COUNSEL OF VICOR CORPORATION. As used herein, life support devices or systems are devices which (a) are intended for surgical implant into the body, or (b) support or sustain life and whose failure to perform when properly used in accordance with instructions for use provided in the labeling can be reasonably expected to result in a significant injury to the user. A critical component is any component in a life support device or system whose failure to perform can be reasonably expected to cause the failure of the life support device or system or to affect its safety or effectiveness. Per Vicor Terms and Conditions of Sale, the user of Vicor products and components in life support applications assumes all risks of such use and indemnifies Vicor against all liability and damages.

Intellectual Property Notice

Vicor and its subsidiaries own Intellectual Property (including issued U.S. and Foreign Patents and pending patent applications) relating to the products described in this data sheet. No license, whether express, implied, or arising by estoppel or otherwise, to any intellectual property rights is granted by this document. Interested parties should contact Vicor's Intellectual Property Department.

> Vicor Corporation 25 Frontage Road Andover, MA, USA 01810 Tel: 800-735-6200 Fax: 978-475-6715

> > email

Customer Service: <u>custserv@vicorpower.com</u> Technical Support: <u>apps@vicorpower.com</u>

Vicor Corp. Tel: 800-735-6200, 978-470-2900 Fax: 978-475-6715 VI

VI-J00 MiniMod DC-DC Converters 25 to 100 Watts

Rev. 2.7 2/2012