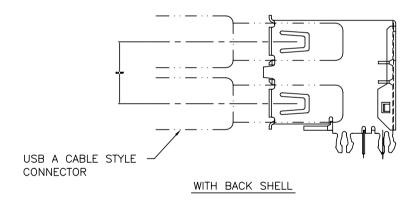
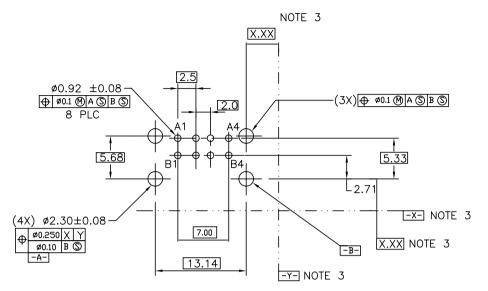
All rights strictly reserved. Reproduction or issue to third parties in any form whatever is not permitted without written authority from the proprietor.

Copyright FCI.

USB A CABLE STYLE CONNECTOR WITHOUT BACK SHELL



1 | 2



RECOMMENDED PCB DIMENSIONS

NOTES:

1.MATERIAL:

CONTACTS-COPPER ALLOY

SHELL-COPPER ALLOY HOUSING-UL 94-V-O RATED THERMOPLASTIC.

2.PLATING:

CONTACTS: SEE PRODUCT NUMBER CODE;

SHELL: SEE PRODUCT NUMBER CODE.

3 DATUM AND BASIC DIMENSIONS ESTABLISHED BY CUSTOMER.

4.RECOMMENDED PC BOARD THINKNESS OF 1.57mm.

5.P/N SEE PRODUCT NUMBER CODE. (TO BE CONTINUED)

mat'l. code							tolerances unless						STON	//FR			1						
NOTE 1 & 2							otherwise specified										"						
ltr	ecn	ecn no dr			:		.X ±.30					COPY			FC) www.fciconnect.com								
AC	N05-0068 PH		03/09/05		linea	· 🗀	.XX ±.20				projection			title	title UNIV. SERIAL BUS								
AD	N05-0106 PH		PH	04/13	/05		.XXX ±.10															_	
AE	N06-0101 HB		04/13	5/06	angle	es 0° ±3°							DOUBLE DECK RECEPTACLE							Ė.			
AF	N06-0133		нв	05/17/06		dr	r PETER			12/10/97									cod	е			
AG	N08-0198		R.B	2008/09/10		engr	R	R Y LIU		12/10/97				size	size dwg no								
AH	N08-0238		R.B	2008/11/01		chr	R	R Y LIU		12/10/97		scale		١, .	72309 s				she	sheet			
AJ	ELX-N-004655		A.ZH	2011/07/26		appd	JEN	JENN TSAO		12/10/97		2:1			A4	/ 2 J U J 1 of				f 4			
shee	neet revis		on																				
inde	index shee																						
															•		100			•		•	•

PDS: Rev :AJ 3

cage code
STATUS:Release@252@rinted Sep 08, 2011

2 13.1-17.0 CONTACT ARMS OPTIONAL 8.0 (SEE PRODUCT NUMBER COODE) — 12.50*—* — 11.10(2X)
— PIN #A4 (2X)1.84(2X)5.128.50 13.62 0.95 MAX. PIN #A1 4.17 PIN #B1 PIN #B4 0.40 REF CONTACT -2.00 2.50

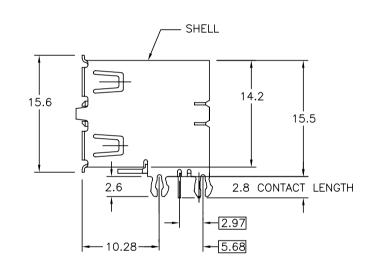
> ASSEMBLY WITHOUT BACK SHIELD 72309-XX3XX SHOWN

(CONTINUED)

6. FOR LEAD FREE P/N, A LEAD FREE LABEL WILL APPEAR AT PACKING

3

- 7. FOR LEAD FREE P/N, THE HOUSING WILL WITHSTAND EXPOSURE TO 260°C PEAK TEMPERATURE FOR 40 SECONDS IN A CONVECTION, INFRA-RED OR VAPOR PHASE REFLOW OVEN.
- 8. FOR LEAD FREE P/N, THE PRODUCT MEET EUROPEAN UNION DIRECTIVES AND OTHER COUNTRY REGULATION AS DESCRIBED IN GS-22-008
- 9. PACKAGING SPECIFICATION PER GS-14-393.
- PRODUCT SPECIFICATION PER GS-12-095.



mat'l. code						tolerances unless otherwise specified						CUSTOMER			<u>C</u>),							
ltr	ecn	n no dr date					.X ±.30					COPY			www.fciconnect.com								
AJ					linea	r 🗌	.XX ±.20				projection			title			_]			
							.XXX ±.10							UNIV. SERIAL BUS DOUBLE DECK RECEPTAC									
					angle	es	0° ±3°				₩ € 1		DΟ	JBL	.E	DEC	CK	RE(CEF	PTAC	CLE		
					dr		PETER PAM		12/10/97		mm			produ	ıct fa	mily	y USB				code		
					engr	F	R Y LIU		12/10/97					size	dwg	dwg no					-		
						F	R Y LIU		12/10/97		scale			١, .	72309			a	sł		ŧ		
					appd	JENN TSAO		12/1	12/10/97		2:1		A4	1 4 /∠			2009			2 0	f 4		
she	et	revis	ion																				
inde	ex	sheet																					

PDS: Rev :AJ

STATUS:Release 252 Printed Sep 08, 2011

form no. 7530-001-103

1 | 2

2 3 - 13.1-17.4 8.0 -12.50-HOUSING - SHELL PIN #A4_ - 11.10(2X)-BACK SHELL OPTIONAL (SEE PRODUCT NUMBER CODE) 1.84-(2X)5.1215.6 13.62 8.50 L_{0.95} MAX. 14.2 15.5 PIN #A1 4.17 <u>1</u> 2.8 CONTACT LENGTH PIN #B1 PIN #B4 -<u>2.97</u> -5.68 **—** 10.28-0.40 REF CONTACT 2.50 2.00 mat'l. code FCJ tolerances unless CUSTOMER otherwise specified ASSEMBLY WITH BACK SHIELD COPY www.fciconnect.com Itr ecn no dr date .X ±.30 72309 - XX4XX SHOWN projection .XX ±.20 linear UNIV. SERIAL BUS DOUBLE DECK RECEPTACLE .XXX ±.10 0° ±3° angles PETER PAM 12/01/97 product family USB dr mm 12/10/97 size dwg no engr R Y LIU 12/10/97 scale chr R Y LIU sheet 72309 2 appd JENN TSAO 12/10/97 3 of 4 sheet revision

index

sheet

form no. 7530-001-103

1 | 2

PDS: Rev :AJ³

cage code
STATUS:Release 2252 (Frinted)

PRODUCT NUMBER CODE 72309 -BASE PRODUCT NUMBER HOUSING COLOR + SHELL PLATING OPTIONS 0 - WHITE + NICKEL & TIN LEAD PLATING 1 - BLACK + NICKEL & TIN LEAD PLATING NOTE: AVAILABLE P/N'S IN FCI NOW FOLLOWED: 2 - WHITE + NICKEL PLATING ONLY - BLACK + NICKEL PLATING ONLY 72309-0010X/8014XLF 72309-2010X/2014XLF - WHITE + NICKEL PLATING ONLY + LCP HSG 72309-0012X/8013XLF 72309-2012X/2013XLF 5 - BLACK + NICKEL PLATING ONLY + LCP HSG 72309-0020X/8024XLF 6 - BLACK + NICKEL & TIN LEAD PLATING + LCP HSG 72309-2020X/2024XLF - BLACK + NICKEL & BRIGHT TIN PLATING 72309-0022X/8023XLF 72309-2022X/2023XLF 8 - WHITE + NICKEL & BRIGHT TIN PLATING 72309-0030X/8034XLF 72309-2030X/2034XLF 9 - BLACK + NICKEL & BRIGHT TIN PLATING +LCP HSG 72309-0032X/8033XLF A - BLACK + NICKEL & MATTE TIN PLATING +LCP HSG 72309-2032X/2033XLF S - BLACK + NICKEL PLATING ONLY + LCP HSG 72309-0040X/8044XLF 72309-2040X/2044XLF SHELL PLATING OPTION 72309-0042X/8043XLF 72309-2042X/2043XLF 0 - BARREL-PLATING 72309-1010X/7014XLF 72309-3010X/3014XLF 1 - PRE-PLATING 72309-1012X/7013XLF 72309-3012X/3013XLF SHELL OPTIONS 72309-1020X/7024XLF 72309-3020X/3024XLF 1 - NO BACK SHIELD, NO ARMS, FRONT GROUNDING ARMS 72309-1022X/7023XLF 72309-3022X/3023XLF 2 - BACK SHIELD, NO FRONT GROUNDING ARMS 3 - NO BACK SHIELD, FRONT GROUNDING ARMS 72309-1030X/7034XLF 72309-3030X/3034XLF 4 - BACK SHIELD, FRONT GROUNDING ARMS 72309-1032X/7033XLF 72309-3032X/3033XLF TERMINAL OPTION 72309-1040X/7044XLF 72309-3040X/3044XLF 72309-1042X/7043XLF 72309-3042X/3043XLF 3 - 50u" Ni UNDERPLATE, 30u" GXT CONTACT AREA, 100u" MATTE TIN TAIL AREA 72309-0110X/8114XLF 72309-4040X/4044XLF 2.80mm TAIL LENGTH 72309-0112X/8113XLF 72309-5012X/5013XLF 4 - 50u" Ni UNDERPLATE, 30u" GXT CONTACT AREA, 100u" MATTE TIN TAIL AREA 72309-0120X/8124XLF 72309-5030X/5034XLF 2.80mm TAIL LENGTH 72309-0122X/8123XLF 72309-5040X/5044XLF/5044XSLF 5 - 50u" Ni UNDERPLATE, 30u" GOLD CONTACT AREA, 100u" MATTE TIN TAIL AREA 72309-0130X/8134XLF 72309-5140X/5144XLF 3.94mm TAIL LENGTH 72309-0132X/8133XLF 72309-6220X/9224XLF 72309-A034XLF 72309-0140X/8144XLF PACKAGING OPTIONS 72309-3015XXLF 72309-0142X/8143XLF 72309-3045XXLF 72309-S033XPLF B - TUBES R - TAPE & REEL 72309-1110X/7114XLF 72309-S034XPL 72309-1112X/7113XI 72309-1120X/7124XLF WITH DATE CODE 72309-1122X/7123XLF 72309-1130X/7134XLF ONLY FOR PANASONIC 72309-1132X/7133XL 72309-1140X/7144XLF LEAD FREE MARK 72309-1142X/7143XL LEAD FREE CONVERSION RULES -HOUSING COLOR AND SHELL PLATING OPTION: 0 TO 8, 1 TO 7, 6 TO 9 TERMINAL PLATING OPTION: 0 TO 4, 2 TO 3 SPECIFICIAL SHELL MATERIAL FOR 12K CYCLES DURABILITY, PART NUMBER: 72309-S033XPLF/-S034XPLF mat'l. code tolerances unless **CUSTOMER FCi** NOTE 1 & 2 otherwise specified COPY www.fclconnect.com ltr ecn no dr date projection ΑJ linear UNIV. SERIAL BUS DOUBLE DECK RECEPTACLE angles dr FUSSELMAN 5/10/96 product family **USB** code mm

sheet

index

revision

sheet

engr 5/10/96 size dwg no J. DAVID chr J.DAVID 6/29/96 scale 72309 sheet А4 2:1 appd J.DAVID 6/29/96 4 of 4 cage code PDS: Rev :AJ 3

2

3

STATUS:Release 252 Printed Sep 08, 2011